## Belmont Middle & High School Project Update

April 2022

# Work Performed – April 2022

#### Field House Locker Room Renovation

- Completed installation of HVAC 1 unit
- o Completed installation of Drywall
- Continued misc. masonry restoration
- Continued installation of plumbing fixtures
- Started finishing drywall
- o Started interior paint
- Started old boiler room (E111) roof replacement

#### Phase 2 Site Work and Utilities

- Started reclamation of old parking lot sub grade
- Started raising grade via existing material
- o Continued installation of phase 2 utilities
  - Completed installation of under-slab utilities
  - Continued installation of North Road sub-grade
- Completed installation of retaining wall
- Completed installation of retention system

#### Phase 2 Structure

- Completed preparing for Area F slabs on metal deck
- Completed preparing for Area D slab on grade
- Completed pouring Area F slabs on metal deck
- Continued spray fireproofing Area D structure
- Starting preparing for Area F slab on grade

#### **Phase 2 Interiors**

- Completed installation of Radiant Piping on upper floors
- Continued layout and top track for interior partitions
- Started installation of overhead MEPFP's

#### **Phase 2 Exterior**

- Started installation of exterior framing
- o Started installation of roof parapet

#### Phase 1

- Continued commissioning and balancing
- Continued Phase 1 work-to-complete during April Vacation

# Look Ahead – May 2022

#### **Field House Locker Room Renovation**

- o Continue misc. masonry restoration
- Continue installation of plumbing finishes
- o Continue painting
- Complete old boiler room (E111) roof replacement

#### **Phase 2 Site Work and Utilities**

- o Continue reclamation of old parking lot sub grade
- Continue raising grade via existing material
- o Continue installation of phase 2 utilities
  - o Complete installation of North road sub grade

#### Phase 2 Structure

- Complete spray fireproofing structure
- o Complete placing slabs on grade

#### **Phase 2 Interiors**

- Continue layout and top track for Area D interior partitions
- Continue layout and top track for Area F interior partitions
- Continue MEPFP rough-in above ceiling
- o Start Elevator Core

#### **Phase 2 Exterior**

- o Complete installation of roof parapet
- Continue installation of exterior framing
- Start installation of roof sheathing and AVB

#### Phase 1

- Continue commissioning and balancing
- o Complete April Break Punch List / Issues List


## **Progress Photos**

Installation of North Road sub-grade




## **Progress Photos**


- In-slab utilities and support for SOG Area D




### - SOD prep for F-Wing Roof



## Progress Photos




Installation of interior Framing and above-ceiling MEP/FP's



## Progress Photos -

- Installation of under-slab utilities Area F



Installation of interior Framing and above-ceiling MEP/FP's




# **Progress Photos**

- Slab on Deck Placement Area D



Installation of Roof parapet



# **Progress Photos**

- Painting of locker rooms

